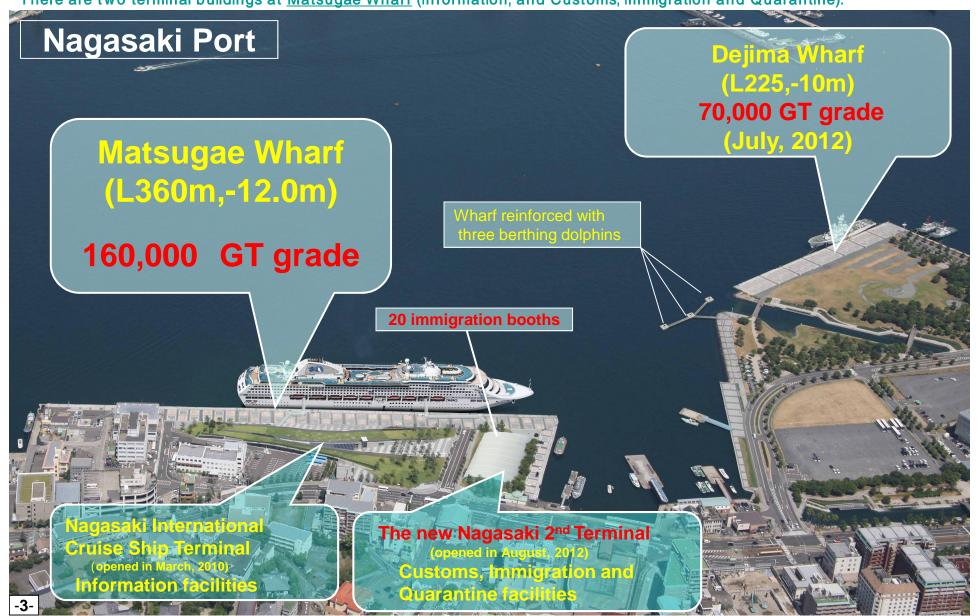
Nagasaki Port (Matsugae Pier • Dejima Pier)

Location	Nagasaki International Cruise Ship Terminal Building 7-16 Matsugae-machi, Nagasaki City, Nagasaki
Nearest Station	JR Nagasaki Station : 10 min. by Taxi Tram Station "Ourakaigan-Dori" : 3 min. walk
Access	JR Nagasaki Station : 10 min. by Taxi Nagasaki Airport : 50 min. by Bus JR Hakata Station : 2 hours by Limited Express
Facilities	Nagasaki International Cruise Ship Terminal Building 【Terminal 1】Total Floor Space: 1,996㎡, Length: 85m、Width: 22m, Hight: 4.5m~6.4m 【Terminal 2】Total Floor Space: 1,971㎡, Length: 60m、Width: 32m, Hight: 5.4m~7.9m
Capacity	[Matsugae Pier] Length: 410m (including dolphin), Width: 20m, Water Depth: -12m, Tidal Range: 3.3m [Dejima Pier] Length: 340m (including dolphin), Width: 20m, Water Depth: -10m, Tidal Range: 3.3m *6 min. walk between both piers
Others	Max. Air Draft : 65m for harbor bridge "Venus Wing" (at full tide) Harbor Pilot : Available with adequate notice Tugboat : Available with adequate notice
Welcome Events	Welcome Ceremony, Farewell Performance by the local students on the quay side etc.
Tourist Information	Information Desk is located inside the Terminal 1, Nagasaki International Cruise Ship Terminal Building (Contact : Nagasaki Port Cruise Ship Welcoming Committee TEL095-895-8639)
City Tours	Tram: Adults ¥130/ride, Children ¥70/ride (One-Day Tram Pass: Adults ¥500, Children ¥250) Sightseeing Bus: "Nagasaki Yokatoko Course" Price: Adults ¥4,290, Departure Time: 10am & 12pm (2 services/day), Duration: 4h55m, Departure Place: JR Nagasaki Station, Advanced Reservation Required (Contact: Nagasaki Bus Kanko TEL095-856-5709)

Facilities at Nagasaki Port

There are two berthing facilities exclusively for cruise ships.

- 1. Mega cruise ships can be docked at Matsugae Wharf.
- 2. 30,000 GT grade cruise ships can be docked at <u>Dejima Wharf</u> (It is reinforced with three berthing dolphins.) There are two terminal buildings at <u>Matsugae Wharf</u> (Information, and Customs, Immigration and Quarantine).




Features of the Nagasaki International Cruise Ship Terminal Building

The rooftop is a welcoming deck full of greenery *Fig. 1

The indoor hall is very bright with a large glass wall and skylights.

The Terminal Building serves to provide tourists with sightseeing information.











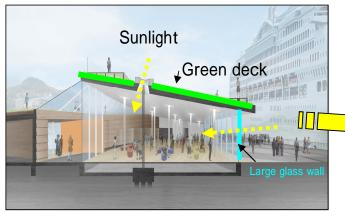


Fig. 1 Terminal Building (Artist's Impression)



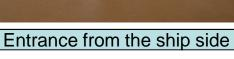
The Nagasaki
International
Cruise Ship
Terminal Building
Iooks like a small

The new Nagasaki 2nd Terminal Building is used exclusively for ClQ


The 2nd Terminal Building was built in order to efficiently carry out CIQ procedures for large numbers of tourists.











CIQ area